

# SPAIN'S NATIONAL

KEY DATA FROM

# **HEALTH SYSTEM**

# **Population**



	ı	n	h	ı	ı	b	it	ta	ı	n	t	S
	•	٠	•	٠	•	•	٠	٠	•	•	٠	•
49 million												

21% of them older than 65

83 years is the life expectancy of someone born now 79 of those years will be lived in good health

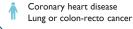


Deaths

#### 436,124

Causes

Cerebrovascular disease Breast or colon-recto cancer



Nearly 8 out of 10 people believe they are in good health

## rincipal chronic health problems

26% High cholesterol 21% High blood pressure 20% Mental health 16% Lower back pain 12% Osteoarthritis 9% Diabetes

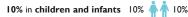


## Public system coverage

Full Portfolio of Services for all people who reside in Spain.









## Nutrition


**68**% eat **fruit** 7|% 64%

47% eat vegetables 52% 👫 🐧 41%



# Physical activity

36% do not do any physical activity 40% A 32%

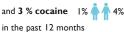


**35**% drink weekly 25% 46%



# Other drugs

13% of adults have consumed cannabis 9% 16% and **3 % cocaine** 1% 🦣 🧥 4%



The data collected in this infographic are the most recent

Health Information System, at:

## **National Health** System professionals



## Medicine

177,000

professionals in primary healthcare professionals in hospital healthcare 44,000 96,000 4,000 professionals in accident and emergency services (phone nos.112/061) professionals training to be specialists 33.000



#### Nursing 227,000

44,000 professionals in primary healthcare professionals in primary idealthcare professionals in hospital healthcare professionals in accident and emergency services (phone nos.112/061) professionals training to be specialists 175,000 4,000 4,000



# Other professionals

382,000

38,000 other professionals in primary healthcare other professionals in hospital healthcare other professionals in accident and emergency 324,000 17,000 services (phone nos.112/061) other professionals training to be specialists

# Healthcare



## Primary healthcare centres

3.000 healthcare centres doctor's offices

2,000 outpatient accident and emergency services

242 million medical consultations 143 million nursing consultations 87 million teleconsultations 13 million home visits 34 million emergencies



## Accident and emergency (phone nos. 112/061)

3.000 ambulances

8 million healthcare demands

ambulances mobilized for 1,000 healthcare demands



### Hospitals

470

117.000 heds 21,000

outpatient hospital places

reference centres, services and units

47 hospitals with an authorized transplant programme

4 million hospital admissions

7.9 days overall average stay

6.5 days average stay in acute-care hospitals € 5,449 average cost of each hospital stay

91 million consultations

105 days average waiting time for first consultation surgical interventions (with or without hospitalization) 3,7 million 126 days average waiting time for non-urgent

interventions 6,466 transplants emergencies 25 million

## Research and innovation



# Most renowned institutions in Spain's research structure

Instituto de Salud Carlos III (Carlos III Health Institute)

Intramural centres

#### Centers of excellence in human health

Centers linked to Carlos III Health Institute

# Research institutes and networks

- 35 accredited research institutes
- results-oriented cooperative research networks in health (RICORS)
- network biomedical research centers (CIBER)
  - research support platforms

# **Health expenditure**





€ 99.3 billion/year

7.4% GDP € 2,079 per inhabitant 7 out of 10 euros

dedicated to curative care rehabilitation, and long-term care

€ 14,1 billion in prescriptions for medication



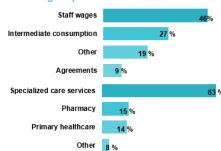
2.6% GDP € 726 9 out of 10 euros

per inhabitant are direct payments by households, mainly for curative care and rehabilitation (including dental care), medication (including co-payment), lenses and hearing aids.



10.0% GDP € 2,805 per inhabitant

#### Distribution of public health expenditure managed by the Autonomous Communities



# Citizens' opinion





# Health system

6 Out of 10 people consider that the health system works well

Fewer than 3 out of 10 believe that it needs changes

More than I out of I0 believe that it should be

# (SNS)

#### Assessment by the users of the National Health System

Hospital care and stay Primary healthcare consultations Accident and emergency care 6.2 Specialized care consultations 5,9





available in each of the existing sources of information in the